

MONITOR MOUNTING SOLUTIONS



Single-Monitor Solutions

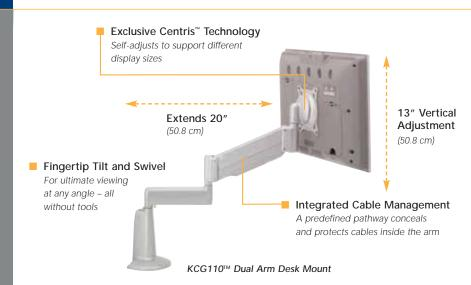
■ Faster Installation

Chief's single monitor solutions ship fully assembled for a clean look with quick and easy installation

■ End-User Focused

Ergonomically designed to move with the user, maximizing desktop space, comfort and productivity

Proven Quality and Superior Service
Made of solid steel construction and backed
by more than 28 years of experience



Dual-Monitor Solutions

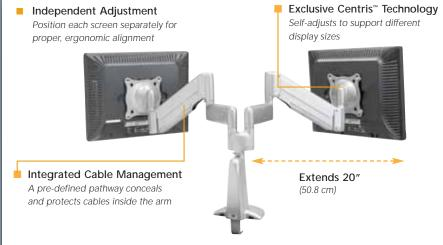
■ Faster Installation

Top-down desk clamps and self-supporting monitor adjustment allow for fast, simple installation

■ End-User Focused

Increase viewing area and efficiences while reducing errors and employee health issues

Proven Quality and Superior Service
Standard on-time and rapid shipment within
48 hours



KCY220™ Multi Arm Desk Mount

Table Stand Solutions

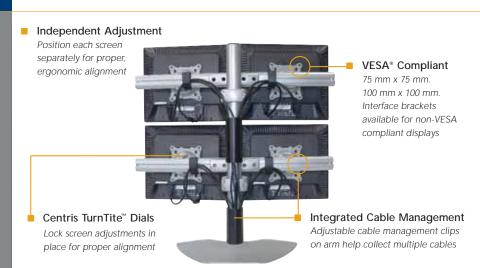
■ Faster Installation

Chief's free-standing array mounts include pre-assembled components

■ Fnd-User Focused

Custom configurations provide the ultimate flexibility with a wide variety of solutions, perfect for any installation

Proven Quality and Superior Service Industry leading 10-year warranty



KTP440™ Quad Array

CHIEF® MONITOR MOUNTING SOLUTIONS PRODUCT SELECTION



DESK MOUNTS

KCD110 Dual Arm Standard



16.5" (41.9 cm) EXTENSION

KCG110

Dual Arm Height Adjustable



SB 20" (50.8 cm) EXTENSION

KWD110

Dual Arm Standa



16" (40.6 cm) E

KCY220 Multi Arm Height Adjustable*



20" (50.8 cm) EXTENSION

KCD220

Dual Arm Standard



SB 20.5" (50.1 cm) EXTENSION

KCD320

Dual Arm Standard



20.5" (50.1 cm) EXTENSION

KWD220 Dual Arm Standa



*Maximum of 20 lbs (9 kg) per monitor and 40 lbs (18 kg) total mount weight capacity.

TABLE STANDS

KTP220 Horizontal Dual



KTP230 Vertical Dual





KTP320 Horizontal Triple



KTP440 Quad Array





WALL MOUNTS AND CUSTOM BRACKETS





19.5" (49.5 cm) EXTENSION

Wall mounts ship standard with hardware to attach to a wood stud, and the price includes the selection of custom interface bracket (OFB) as a separate line item. Custom OFB brackets are available for all major office systems for the connection types listed below.





Panel-to-Panel

Corner Panel





Tool Tile

Wall Track

KWD320 Dual Arm Standard



CUSTOM TABLE STAND SOLUTIONS

Create your own multi-monitor display using a variety of Chief mounting solutions and accessories. See back panel for details.

Configurations include:

Figure A

Triple Monitor Horizontal Array Pole Connection (3) KTA320

KTA1000 Grommet Connection for Table Stand

KTA1042 42" (107 cm) Extension Column

Figure B

KTA320 Triple Monitor Horizontal Array Pole Connection (4)

KTA1000 Grommet Connection for Table Stand (2)

KTA1001 Array Connector (2)

KTA1028 28" (71 cm) Extension Column (2)





SPECIFICATIONS

Single Monitor

KCD110	Dual Arm Desk Mount		16-3/8" (416 mm)	2-3/16" (56 mm)	40 lbs (18.2 kg)	•	•
KCG110	Dual Arm Desk Mount	13-1/4" (337 mm)	20" (508 mm)	2-3/16" (56 mm)	25 lbs (11.4 kg)	•	•
KWD110	Dual Arm Wall Mount	-	15-15/16" (405 mm)	2-1/6" (55 mm)	40 lbs (18.2 kg)	•	•
KWG110	Dual Arm Wall Mount	13-1/4" (337 mm)	19-1/2" (495 mm)	2-3/16" (56 mm)	25 lbs (11.4 kg)	•	

Dual/Triple Monitor

Model	Configuration	Height Adjustment	Max Extension	Depth in Closed Position	Weight Capacity	Centris™	Color(s)
KCY220	Dual Arm Desk Mount	13-1/4 (337 mm)	20" (508 mm)	2-3/16" (56 mm)	40 lbs* (18.2 kg)	•	
KCD220	Dual Arm Desk Mount	-	20-2/5" (518 mm)	6-2/5" (163 mm)	40 lbs (18.2 kg)	•	
KCD320	Dual Arm Wall Mount	-	20-2/5" (518 mm)	6-2/5" (163 mm)	40 lbs (18.2 kg)	•	
KWD220	Dual Arm Wall Mount	-	20" (508 mm)	6-2/5" (163 mm)	40 lbs (18.2 kg)	•	
KWD320	Dual Arm Wall Mount	-	24-1/2" (62.2 cm)	6-2/5" (163 mm)	75 lbs (34 kg)	•	

^{*}Maximum of 20 lbs per monitor and 40 lbs total mount weight capacity

Table Stands

Model	Configuration	Height Adjustment	Max Extension	Depth in Closed Position	Weight Capacity	Centris™	Color(s)
KTP220	Horizontal Dual Array	-	-	-	60 lbs (27.2 kg)	•	
KTP230	Vertical Dual Stand	-	-	-	60 lbs (27.2 kg)	•	
KTP320	Horizontal Triple Array	-	-	-	90 lbs (40.8 kg)	•	
KTP440	Quad Array	-	-	-	120 lbs (54.4 kg)	•	••

		ACCESSORIES			
KTA1000	KTA1000 (S/B)	Grommet Connection for Table Stand Pole Mount (specify extension column separately)			
KI/Tioco	KTA1001 (S/B)	Array Connector			
KTA1001	KTA1002 (S/B)	Free-Standing Base for Table Stand Mounts			
	KTA1014 (S/B)	14" (36 cm) Extension Column			
KTA1002	KTA1028 (S/B)	28" (71 cm) Extension Column			
KTA1014	KTA1042 (S/B)	42" (107) Extension Column			
	KTA220 (S/B)	27" (69 cm) Dual Monitor Horizontal Array Pole Connection			
KTA1028	KTA225 (S/B)	34" (86 cm) Dual Monitor Horizontal Array Pole Connection			
	KTA320 (S/B)	41" (104 cm) Triple Monitor Horizontal Array Pole Connection			
KTA1042	KTA420 (S/B)	53" (135 cm) Dual Monitor Horizontal Array Pole Connection			
KTA220 KT	FA225	KTA320 KTA420			



■ 8401 EAGLE CREEK PARKWAY, SAVAGE MN 55378 USA

P 800.582.6480 / 952.894.6280 F 877.894.6918 / 952.894.6918