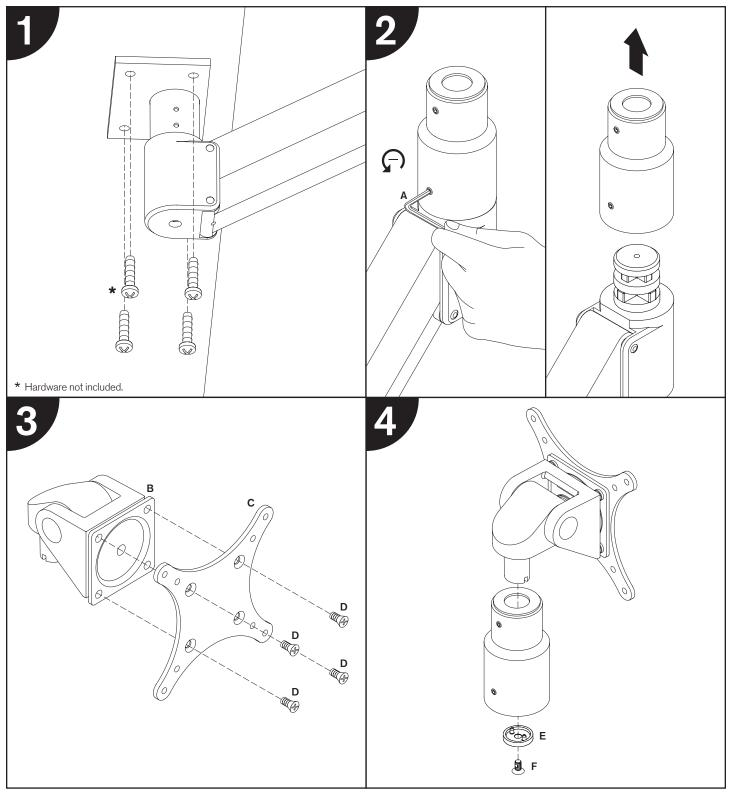


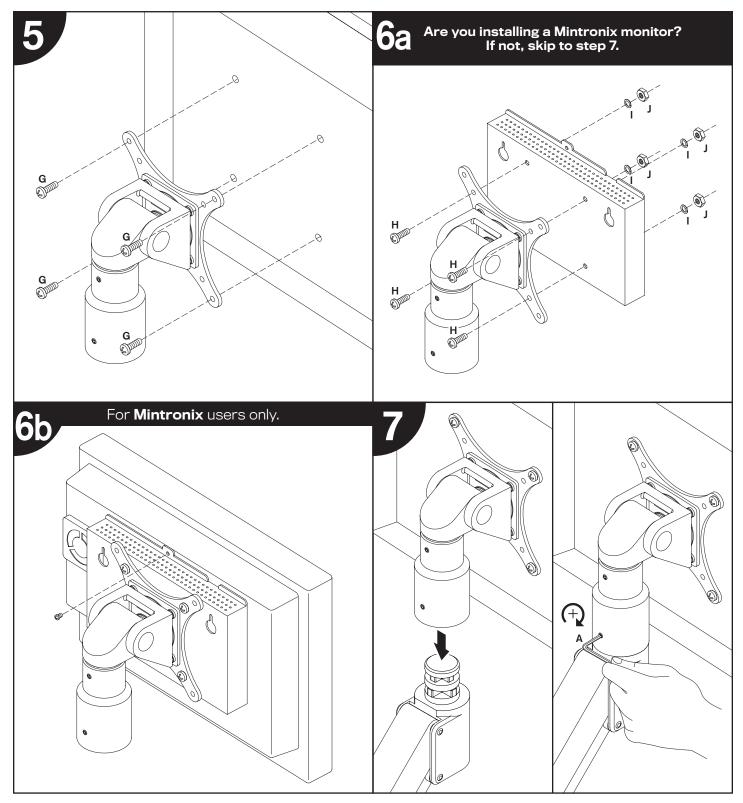
ERGO TECH

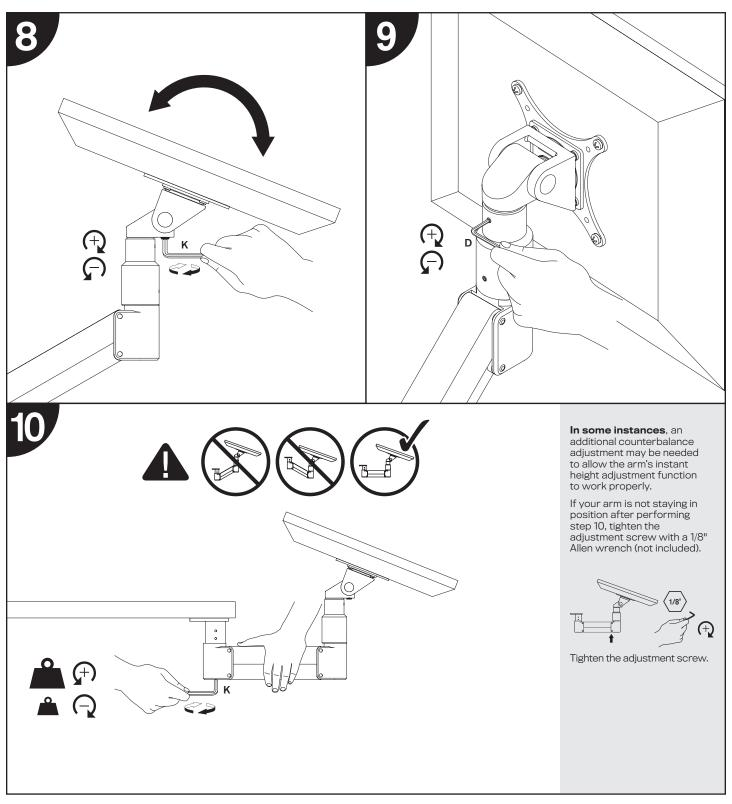
CompuCaddy<sup>-</sup>

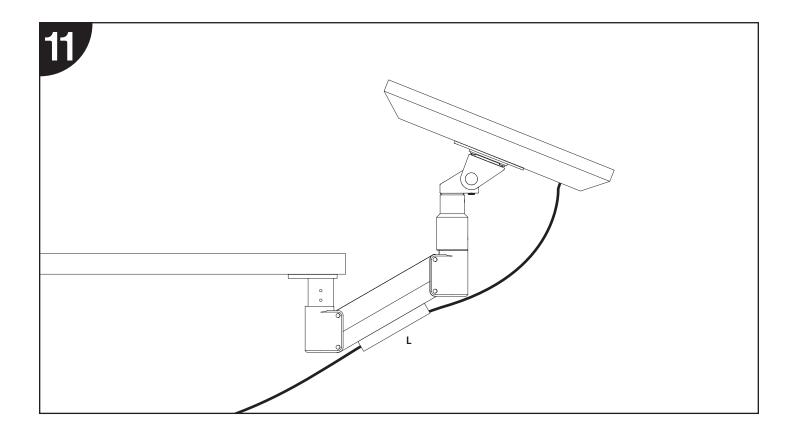
## Innovative Ergonomic Solutions companies

## **MODEL 3520** Installation Instructions







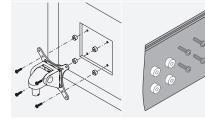


## MODEL 3520 Parts List

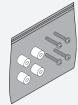
ITEM	DESCRIPTION / PART NO. QI	JANTITY
A	3/32" Allen Wrench 700146	1
B	Monitor Tilter 405397	1
C	75/100mm VESA® Adapter Plate 105587	1
	10-32 x 3/8" Phillips Pan Head Screv 702281 (4	v 1 I-pack)
E	Dog Washer 105189	1
F	10-32 x 3/8" FPhMS w/Lock Patch 705198	1

ITEM	DESCRIPTION / PART NO.	QUANTITY
G CONTRACT	M4 x 12mm Phillips Pan Head 702096	Screw 1 (4-pack)
н	8-32 × 1/2 PPhMS 705289	4
	Split Washer 701910	4
L	8-32 Nut 705290	4
К	7/32" Allen Wrench 701127	1
L	Cable Cap 106457-9.5	1

OPTIONAL SPACER KITS In some cases, the mounting surface on your monitor may be recessed further than permitted by VESA\* standards. As a result, a spacer kit may be required.



.25" Spacer Hardware Kit (4) .25" Spacers (4) M4 x 18mm Phillips Pan Head Screws Order # P404923-B



.5" Spacer Hardware Kit (4) .5" Spacers (4) M4 x 25mm Phillips Pan Head Screws Order # P404923-C

team-ies.com 800.524.2744