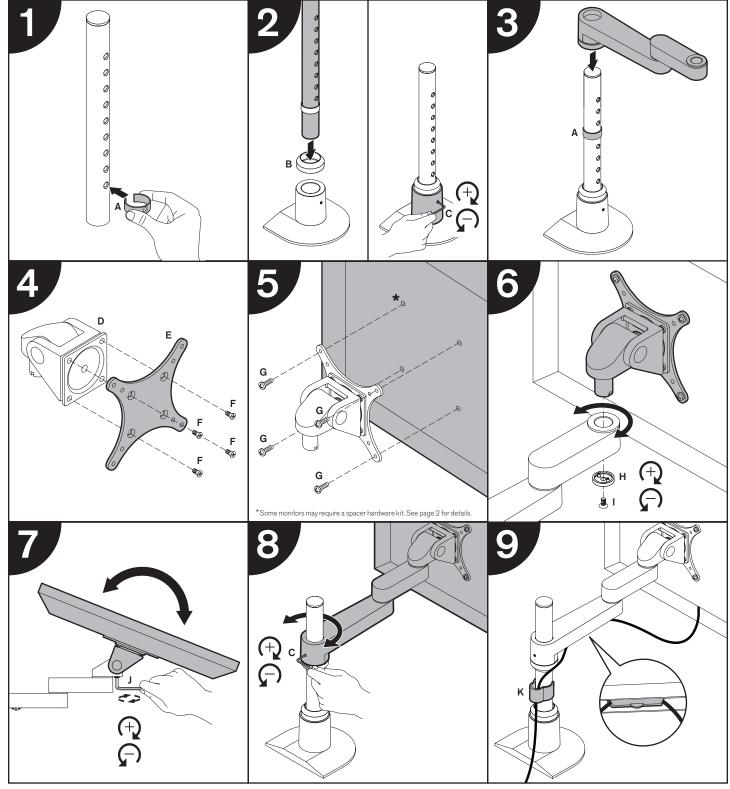


# MODEL 9114 Installation Instructions





www.LCDarms.com 800.524.2744

PAGE 1 OF 2



# **MODEL 9114**

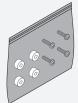
### Parts List

ITEM	DESCRIPTION / PART NO.	QUANTITY
A	Pole Snap Outer Cover 105197	1
В	Pole Snap Inside Grip 106648	2
c	<b>3/32" Allen Wrench</b> 700146	1
D	Monitor Tilter 405397	1
E	<b>75/100mm VESA® Adapter Pla</b> 105587	ite 1
F	<b>M4 x 12 Phillips Pan Head Scr</b> 702096	<b>ew 4</b> (4 pack)

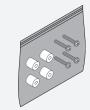
ITEM	DESCRIPTION / PART NO. (	QUANTITY
G G	M4 x 12mm Phillips Pan Head Scre 702096	
H	<b>Dog Washer</b> 105189	1
	<b>10-32 x 3/8" FPhMS w/Lock Patch</b> 705198	n 1
J	<b>7/32" Allen Wrench</b> 701127	1
K	Cable Clip 104533	1

**OPTIONAL SPACER KITS** In some cases, the mounting surface on your monitor may be recessed further than permitted by VESA® standards. As a result, a spacer kit may be required.





.25" Spacer Hardware Kit
(4) .25" Spacers
(4) M4 x 18mm Phillips Pan Head Screws
Order # P404923-B



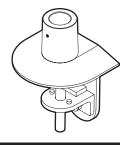
.5" Spacer Hardware Kit
(4) .5" Spacers
(4) M4 x 25mm Phillips Pan Head Screws
Order # P404923-C

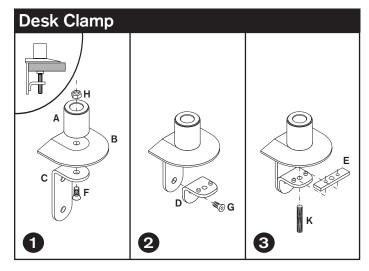
www.LCDarms.com 800.524.2744 PAGE 2 OF 2

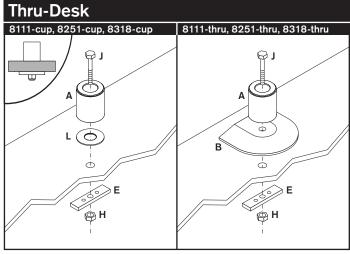


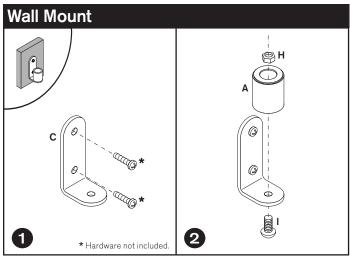
# FLEXMOUNT<sup>™</sup> 8111

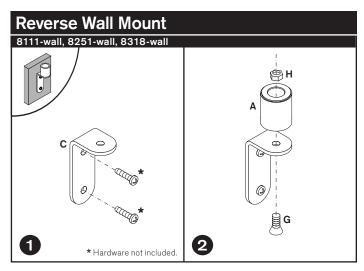
### Installation Instructions

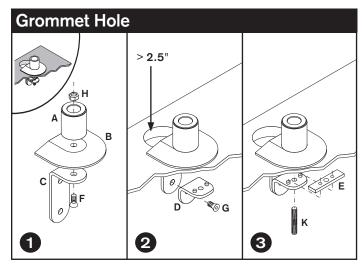


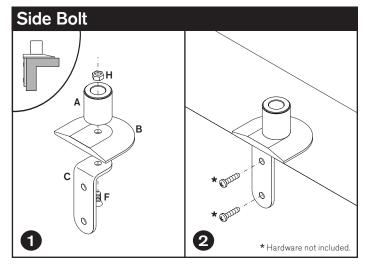












www.LCDarms.com 800.524.2744

PAGE 1 OF 2



# FLEXMOUNT<sup>™</sup> 8111

#### Parts List

ITEM	DESCRIPTION / PART NO. QUANTITY
A	<b>Mount Column</b> 401328 Model 7000, 7045, 3500, 3545 8269 Model 7500, iLift™, ArcView™ (9177 Series)
B	<b>Base Plate</b> 1 406656 Model 7000, 7045, 3500, 3545 8321 Model 7500, iLift <sup>™</sup> , ArcView <sup>™</sup> (9177 Series)
C	<b>Large "L" Bracket</b> 701117 <i>Model 7000, 7045, 3500, 3545</i> 702828 <i>Model 7500, iLift™, ArcView™ (9177 Series)</i>
D	<b>Small "L" Bracket 1</b> 701116
E	Rectangular Spacer 1 701544
F	<b>3/8-16 x 1" Flat Socket Cap Screw</b> 1 701124 Model 7000, 7045, 3500, 3545 701855 Model 7500, iLift™, ArcView™ (9177 Series)

