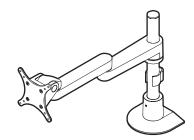
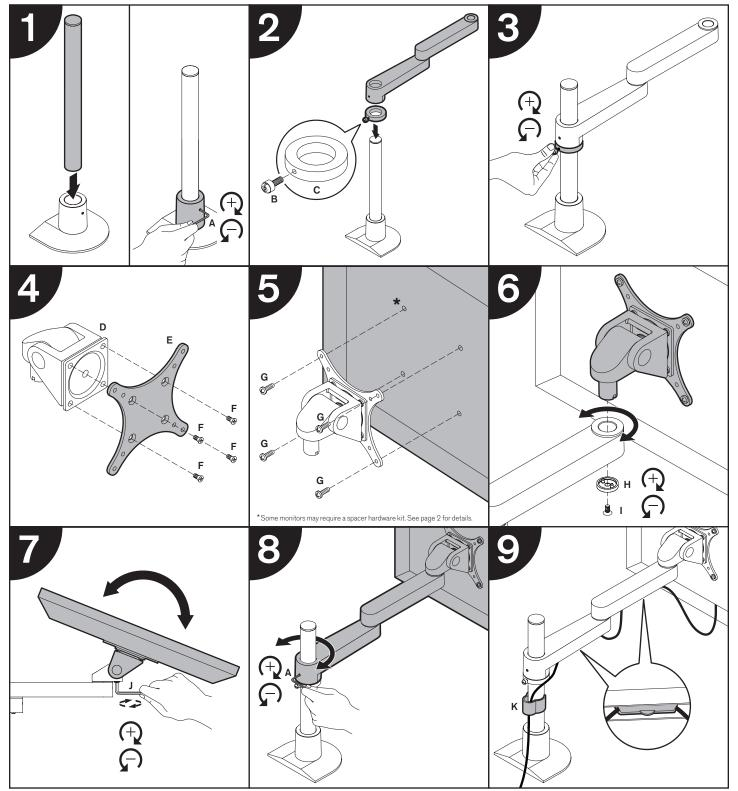


MODEL 9130 Installation Instructions





www.LCDarms.com 800.524.2744

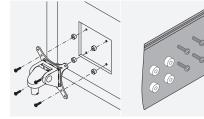


MODEL 9130 Parts List

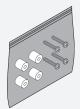
ITEM	DESCRIPTION / PART NO.	QUANTITY
A	3/32" Allen Wrench 700146	1
B	10-32 x 1/2" Thumbscrew 700959	1
c	Collar 701318	1
D C C C S	Monitor Tilter 405397	1
E	75/100mm VESA [®] Adapter Plat 105587	e 1
F	10-32 x 3/8" Phillips Flat Head Scr 702281	ew 1 (4-pack)

ITEM	DESCRIPTION / PART NO. QI	JANTITY
G	M4 x 12mm Phillips Pan Head Screv 702096 (v 1 4-pack)
H	Dog Washer 105189	1
I	10-32 x 3/8" FPhMS w/Lock Patch 705198	1
J	7/32" Allen Wrench 701127	1
ĸ	Cable Clip 104533 (Black) 104534 (Silver)	1

OPTIONAL SPACER KITS In some cases, the mounting surface on your monitor may be recessed further than permitted by VESA® standards. As a result, a spacer kit may be required.







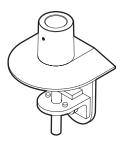
.5" Spacer Hardware Kit (4) .5" Spacers (4) M4 x 25mm Phillips Pan Head Screws Order # P404923-C

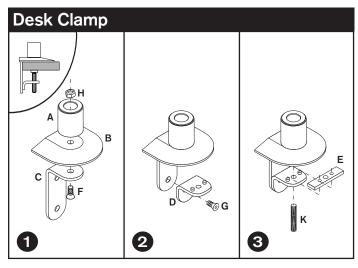
www.LCDarms.com 800.524.2744

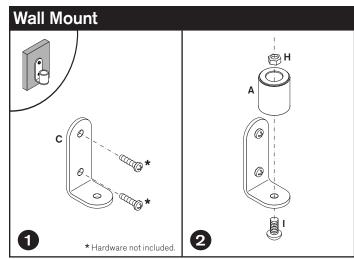
This product is protected by one or more of the following U.S. Patent Nos. and other United States and foreign patents applied for: 119,346, 119,346, 1,324,842, 2,470,525, 6,076,785, 6,273,383, 6,409,134, 6,478,274, 6,499,704, 6,505,988, 6,609,691, 619,606, 6,719,253, 6,726,167,6,736,364,6,783,105,6,854,698,6915,994,6,935,883,6,953,286,983,917,6,986,489,7014,157,7017,874,7048,242,7069,574,7063,296,7066,433,7066,435,7389,965,7665,699,D435,852,D491,962,D492,893,D570,853,D575,293.

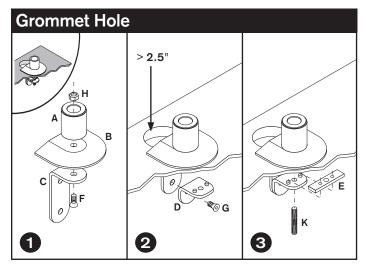


FLEXMOUNT[™] 8111 Installation Instructions

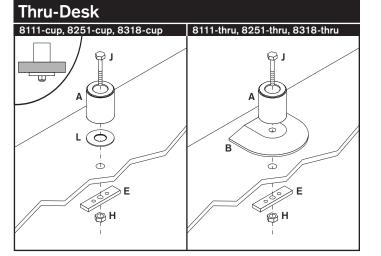


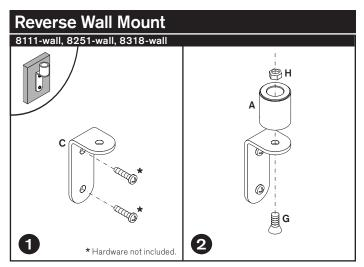


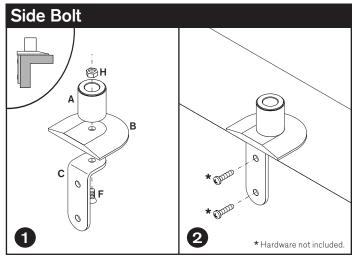




www.LCDarms.com 800.524.2744







PAGE 1 OF 2



FLEXMOUNT[™] 8111 Parts List

ITEM	DESCRIPTION / PART NO. QI	JANTITY
A	Mount Column 401328 <i>Model 7000, 7045, 3500, 3545</i> 8269 <i>Model 7500, iLift™, ArcView™ (9177</i>	1 Series)
B	Base Plate 406656 <i>Model 7000, 7045, 3500, 354.</i> 8321 <i>Model 7500, iLift[™], ArcView[™] (917</i> ;	
C O O O	Large "L" Bracket 701117 <i>Model 7000, 7045, 3500, 3545</i> 702828 <i>Model 7500, iLift^w, ArcView^w (917)</i>	1 7 Series)
D B B B C B C B C B C B C B C B C B C B	Small "L" Bracket 701116	1
E	Rectangular Spacer 701544	1
F	3/8-16 x 1" Flat Socket Cap Screw 701124 Model 7000, 7045, 3500, 3545 701855 Model 7500, iLift [™] , ArcView [™] (9177	

ITEM	DESCRIPTION / PART NO.	QUANTITY
G	3/8-16 x 7/8" Flat Socket Cap S 701799	crew 1
H	3/8-16 Nylon Stop Nut 701418	1
	3/8-16 x 7/8" Button Socket Cap So 701122	rew 1
1	3/8-16 x 2-1/2" Hex Head Bol 700268	t 1
K	1/2-13 x 3" Socket Set Screw 701126	1
L	Foam Pad 701120 Included with Model 7000 and 81	1 11-cup only