MODELS: PPA, PPA-S, PPA-W, PPB, PPB-S, PPB-W PPC. PPC-S. PPC-W

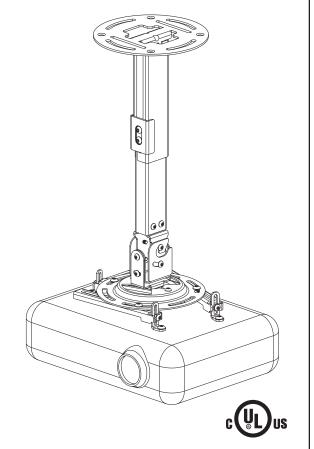


Paramount™ Projector Ceiling/Wall Mount

The PPA and PPB models are only projector mounts that offer ceiling and wall mounting options in one out-of-the-box solution while the PPC model delivers a flexible drop length for ceiling mounted projectors. These versatile, ready to install mount models offer the convenience of installation to the ceiling or the wall and provide drop length options without the need of additional accessories. These mount models provide the first true comprehensive projector mounting solution in a single package.

Features:

- Continuous channel design for uninterrupted drop length or wall extension adjustments
- Safety catch designed into extension to ensure user and equipment safety
- Internal cable management within channels for clean, clutter-free appearance
- Mounts to ceiling or wall (according to model) with included wall mount interface
- Spider® universal adapter plate extends from 7.1" to 16.55" to fit most projector models
- Three independent axes of adjustment for perfect image alignment:
 - Tilt: +30/-5°
 - Swivel: 360° of mountable adjustment for limitless screen placement opportunities (±20° at mount)
 - Roll: ±20°
- · Supports up to 50 lb projectors



		Models		
		PPA	PPB	PPC
		PPA-S	PPB-S	PPC-S
Dimensions:		PPA-W	PPB-W	PPC-W
Product Weight		4.64 lb (2.1 kg)	5.32 lb (2.41 kg)	6.05 lb (2.74 kg)
Shipping Weight		6.41 lb (2.91 kg)	6.87 lb (3.12 kg)	7.78 lb (3.52 kg)
Maximum Load Capacity		50 lb (22.7 kg)	50 lb (22.7 kg)	50 lb (22.7 kg)
	L=	12.0625" (306 mm)	12.0625" (306 mm)	19.375" (492 mm)
Shipping Carton Dimensions	W=	9.3125" (237 mm)	9.3125" (237 mm)	10" (254 mm)
	H=	4.25" (108 mm)	4.25" (108 mm)	4.375" (111 mm)

ARCHITECTS SPECIFICATIONS

The Ceiling/Wall Mount shall be Peerless models _____ and shall be located where indicated on the plans. It shall feature adjustable +30°/-5° tilt. It shall be constructed of heavy gauge cold rolled steel and finished with scratch resistant Black, Silver or White Fused Epoxy. Assembly and installation shall be done according to instructions provided by the manufacturer.

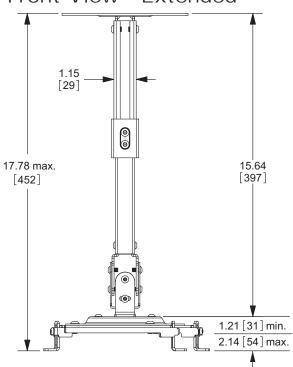
Peerless Industries, Inc.
3215 W. North Ave. Melrose Park, IL 60160
708-865-8870 800-865-2112 Fax 708-865-2941
www.peerlessmounts.com

MODELS: PPA, PPA-S, PPA-W, PPB, PPB-S, PPB-W PPC, PPC-S, PPC-W

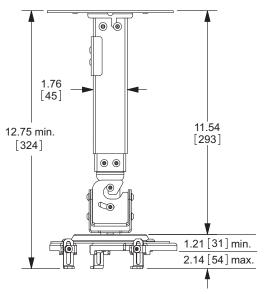
All dimensions = inch [mm]

PPA Series

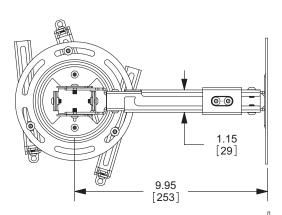
Ceiling Installed Front View - Extended



Ceiling Installed Side View - Retracted



Wall Installed Top View Retracted



Wall Installed
Side View
Extended

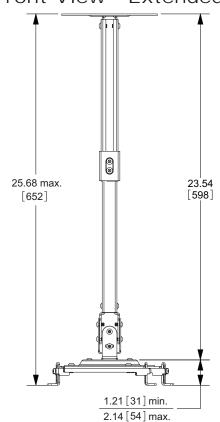
14.06
[357]

MODELS: PPA, PPA-S, PPA-W, PPB, PPB-S, PPB-W PPC, PPC-S, PPC-W

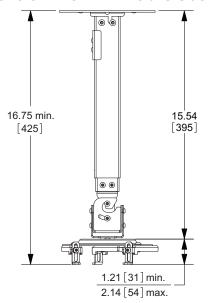
All dimensions = inch [mm]

PPB Series

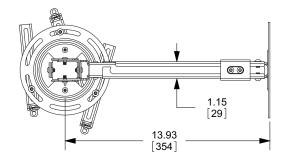
Ceiling Installed Front View - Extended



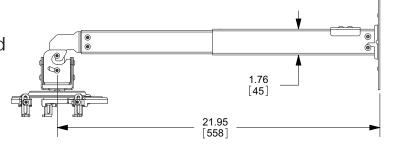
Ceiling Installed Side View - Retracted



Wall Installed Top View Retracted



Wall Installed Side View Extended

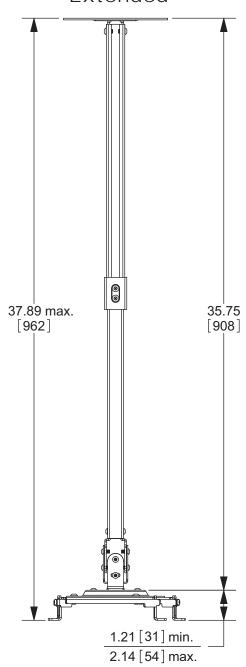


MODELS: PPA, PPA-S, PPA-W, PPB, PPB-S, PPB-W PPC, PPC-S, PPC-W

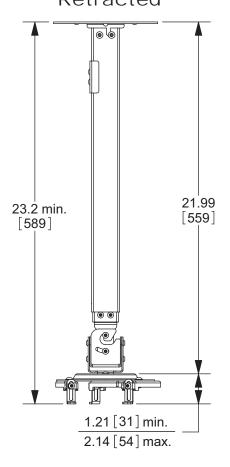
All dimensions = inch [mm]

PPC Series

Ceiling Installed (only)
Front View
Extended

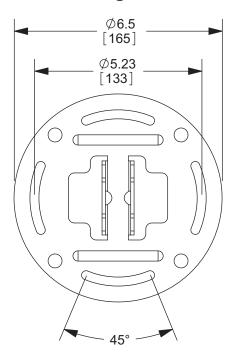


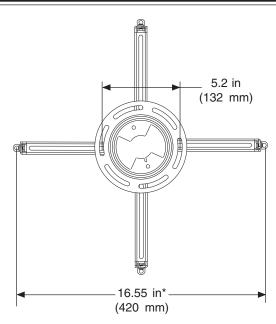
Ceiling Installed (only)
Side View
Retracted



MODELS: PPA, PPA-S, PPA-W, PPB, PPB-S, PPB-W PPC, PPC-S, PPC-W

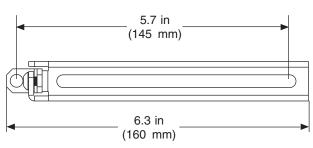
Ceiling Plate



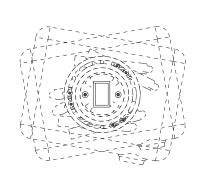


*Mounting holes on projector must be within a 16.55 in diameter in order to use this product.

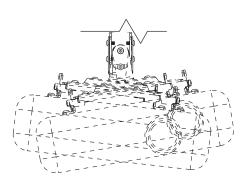
Top View of Adapter Plate



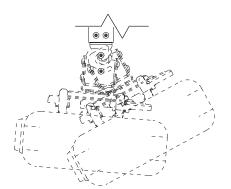
Channel



20° (±10°) SWIVEL TOP VIEW



20° (±10°) ROLL FRONT VIEW



35° (-5°/+30°) TILT SIDE VIEW

Peerless Industries, Inc. 3215 W. North Ave. Melrose Park, IL 60160 708-865-8870 800-865-2112 Fax 708-865-2941

www.peerlessmounts.com

ISSUED: 02-11-08 SHEET NO: 056-9622-1