## **DS509**



# Slim Tilt Mount with PC Holder

For 25"-60" (63-152cm) Flat Panel TVs

Designed to wall mount smaller computers, the D\$509 is a low-profile universal solution for digital signage applications. Its bottom disengaging design allows the screen to have a negative tilt that enables quick and easy computer maintenance without having to remove the screen. Engineered for strength, durability and easy installation this mount offers VESA compliance and is compatible with Peerless PLP adapter plate technology to accommodate any flat panel display.



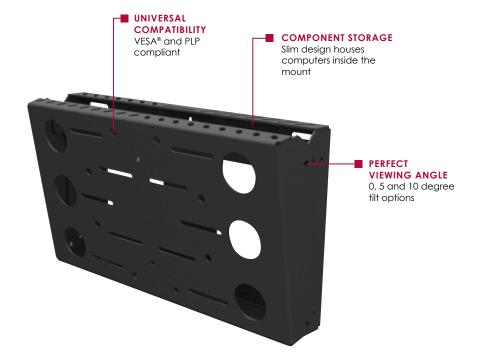
Screen size: 25"-60" (63-152cm)



Max load: 200 lb (91kg)

#### **FEATURES**

- Rated to 200 lb (91 kg) for dual studs, 60 lb (27 kg) for single metal studs
- PLP adapter plate compliant
- VESA® 100, 200, 100 x 200 and 200 x 100mm compliant
- Tilts at 0, 5 & 10 degrees
- Accommodates computers up to 2.0" x 14.90" x 9.0" (51 x 378 x 229mm)
- The computer can be removed and serviced without having to remove the flat panel screen
- Screens can be mounted in both landscape and portrait

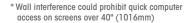




Fully Tilted At 10 Degrees



Computer Access







Model Numbers WARRANTY: Limited 5-year

**DS509** 

Slim Tilt Mount with PC Holder for 25"-60" (63-152cm) Flat Panel TVs

## **Product Specifications**

	DIMENSIONS (W x H x D)	PRODUCT WEIGHT	LOAD CAPACITY	FINISH	AVAILABLE COLORS
D\$509	2.75" x 18.27" x 10.27" (70 x 464 x 261mm)	13 lb (6kg)	200 lb (91kg)	Powder coat	Matte black

## **Package Specifications**

	PACKAGE SIZE (W x H x D)	PACKAGE SHIP WEIGHT	PACKAGE UPC CODE	PACKAGE CONTENTS	UNITS IN PACKAGE
D\$509	4.38" x 26.88" x 16" (111 x 683 x 406mm)	14 lb (6kg)	735029263364	Wall plate, adapter plate and mounting harware	1

#### **Accessories**

**PLP Adapter Plates** 

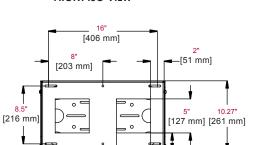
For screens with mounting hole patterns larger than 200 x 200 mm

All dimensions = inch (mm)

\* Wall interference could prohibit quick computer access on screens over 40" (1016mm)



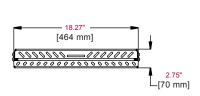
#### FRONT ISO VIEW



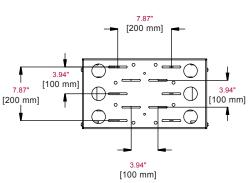
[127 mm]

-[66 mm]

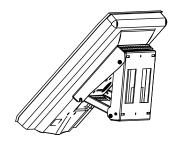
BACK VIEW



**TOP VIEW** 



FRONT VIEW



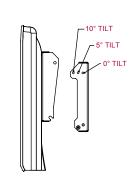
**ACCESS ISO VIEW** 

2 75'

[70 mm]

10.27'

[261 mm]



SIDE VIEW

TILT VIEW

### ARCHITECTS SPECIFICATIONS

The Custom Wall Mount shall be a Peerless model DS509 and shall be attached where indicated on the plans. Assembly and installation shall be done according to the instructions provided by the manufacturer.

.