TECHNICAL DATA SHEET - Articulating Arm with Vertical Adjustment for 37" - 60" Plasma and LCD Flat Panel Screens



MODELS: PLAV 60, PLAV 60-S, PLAV 60-UNL,

PLAV 60-UNL-S, PLAV 60-UNLP, PLAV 60-UNLP-S,

PLAV 60-UNLP-GS, PLAV 60-UNLP-GB



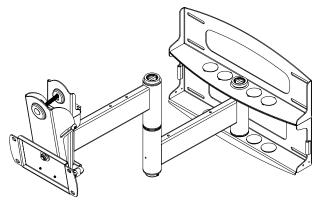
Designed for easy installation even in hard to access areas like custom frames and recessed cubby holes, the PLAV 60 includes a vertical adjustment feature located within reach behind the screen that enables you to adjust the screen position up to an inch up or down for perfect placement. Swing, tilt and extend your plasma or LCD screen with ease thanks to self-lubricating bushings at every pivot joint. The PLAV 60's adjustable tilt and pivot allow you to position your screen for the optimal viewing angle, making it a great articulating arm, as well as ideal installation tool.

Features:

- For 37" to 60" plasma and LCD screens
- · New look and functionality
- · Roll feature allows for easy screen leveling
- · Folds flat against the wall
- · Cord management keeps cords organized and out of sight
- · Comes in black or silver
- +/-.79" vertical adjustment located within reach behind screen
- +10°/-5° tilt
- Up to 180° pivot
- +/-7° roll to level screen horizontally at any position
- Extends out to 31.2", retracts to 4.5" (plus thickness of required adapter plate)
- · Includes mesh cord sheath and cable ties to neatly manage cords
- Mounts to two wood studs or concrete (accessory required)
- Universal models adapt to screens with up to 28.7" wide x 17" high mounting inserts

Accessories:

- Multi-channel speaker mount (MSA-101)
- Wire management channel (ACC 924/ ACC 926)
- · PLP model adapter plates
- · Concrete anchors (2 x ACC 224)



PLAV 60, PLAV 60-S

Dimensions:

Weight:

32.1 lb (14.6 kg)

Shipping weight:

36.2 lb (16.4 kg)

Maximum Load Capacity:

175 lb (79.4 kg)

Shipping Carton dimensions:

L= 23.125 in (587 mm) W= 17.125 in (435 mm)

H= 7.375 in (187 mm)

PLAV 60-UNL, PLAV 60-UNL-S PLAV 60-UNLP, PLAV 60-UNLP-S, PLAV60-UNLP-GB, PLAV60-UNLP-GS

Dimensions:

Weight:

44.7 lb (20.3 kg)

Shipping weight:

50.6 lb (23 kg)

Maximum Load Capacity:

175 lb (79.4 kg)

Shipping Carton dimensions:

L= 31.5 in (800 mm) W= 17.125 in (435 mm)

H= 8.625 in (219 mm)

ARCHITECTS SPECIFICATIONS

The Articulating Arm with Vertical Adjustment shall be a Peerless model _ and shall be located where indicated on the plans. It shall be constructed of heavy gauge cold rolled steel with 10° adjustable forward and 5° backward tilt. It shall feature +/-7 degrees of roll. The finish shall be scratch resistant Black or Silver Fused Epoxy. Assembly and installation shall be done according to instructions provided by the manufacturer.

Peerless Industries, Inc.

3215 W. North Ave. Melrose Park, IL 60160 708-865-8870 800-865-2112 Fax 708-865-2941

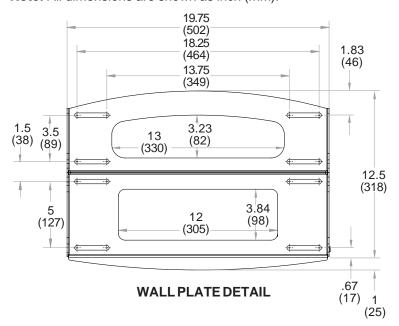
www.peerlessindustries.com

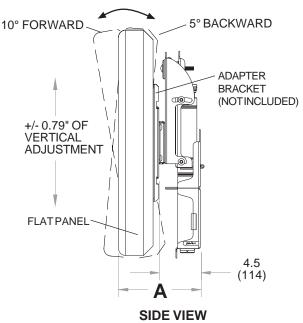
ISSUED: 06-19-06 SHEET NO: 202-9539-2 12-15-06

TECHNICAL DATA SHEET

MODELS: PLAV 60, PLAV 60-S, PLAV 60-UNL, PLAV 60-UNL-S, PLAV 60-UNLP, PLAV 60-UNLP-S, PLAV 60-UNLP-GS, PLAV 60-UNLP-GB

Note: All dimensions are shown as inch (mm).

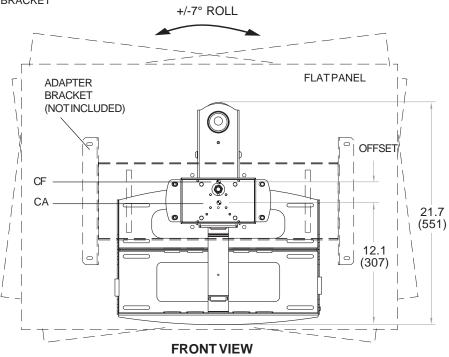




A = DEPTH OF FLAT PANEL + DEPTH OF ADAPTER BRACKET* + 4.5"

*For depth of adapter bracket refer to PLP TD sheet

CF = CENTER OF FLAT PANEL CA = CENTER OF ADAPTER BRACKET



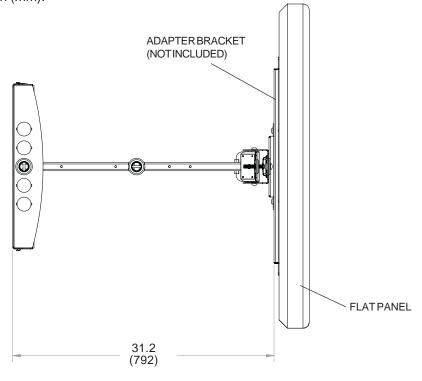
 $THE \, MINIMUM \, FLAT \, PANEL \, HEIGHT \, THAT \, WOULD \, FULLY \, HIDE \, THE \, MOUNT \, IS \, (11.31" (287 \, MM) \, +/- \, OFFSET*) \, X.2.$

*For offset of adapter bracket refer to PLP TD sheet

TECHNICAL DATA SHEET

MODELS: PLAV 60, PLAV 60-S, PLAV 60-UNL, PLAV 60-UNL-S, PLAV 60-UNLP, PLAV 60-UNLP-S, PLAV 60-UNLP-GS, PLAV 60-UNLP-GB

Note: All dimensions are shown as inch (mm).



TOP VIEW (A)

THE MAXIMUM FLAT PANEL WIDTH THAT WOULD ALLOW A MOUNTED FLAT PANEL SCREEN A FULL 180 DEGREE SWIVEL IS 49.5" (1257 mm)

