TECHNICAL DATA SHEET - Straight Column Flat Panel Ceiling Mount for 32" to 60" LCD And Plasma Screens



MODEL: PLCM UNL CP



The Straight Column Ceiling Mount offers a straight column from the ceiling attachment point to the flat panel screen. The straight column ceiling mount is ideal for sports facilities, airports, lobbies or retail environments.

Features:

- Includes a PLP-UNL adapter plate (landscape only)
- · Includes structural ceiling plate and universal screen adapter plate
- 0° to 20° adjustable tilt and 360° swivel
- Screen mounts horizontally
- Uses standard 1 1/2" 11.5 NPT schedule 40 pipe
- Additional length can be added for lowering
- · Theft-resistant security fasteners secure the screen to the mount
- Ceiling plate included
- Complete detailed installation instructions for wood and concrete structures

Accessories:

• Other ceiling accessories can be ordered separately to allow mounting to Ibeams, cathedral ceilings, trusses, etc.

Dimensions:

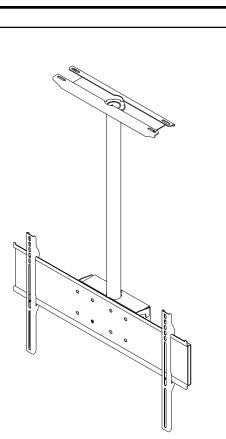
Weight: 28.65 lb (13 kg)

Shipping weight: 33.3 lb (15.1 kg)

Maximum Load Capacity: 200 lb (90.7 kg)

Shipping Carton dimensions:

BOX1	BOX2
BOX1 L = 36.75 in (933 mm)	L = 31.625 in (803 mm)
W = 11.5 in (292 mm)	W = 8.375 in (213 mm)
H = 3.75 in (95 mm)	H = 4.375 in (111 mm)
Weight = 18.7 lb (8.48 kg)	Weight = 14.6 lb (6.62 kg)



ARCHITECTS SPECIFICATIONS

The Straight Column Flat Panel Ceiling Mount shall be a Peerless model **PLCM UNL CP** and shall be mounted where indicated on the plans. It shall be constructed of heavy gauge cold rolled steel, steel tubing and finished with scratch resistant Black Fused Epoxy. It shall feature 360° swivel and 0° to 20° range of tilt. Assembly and installation shall be done according to instructions provided by the manufacturer.

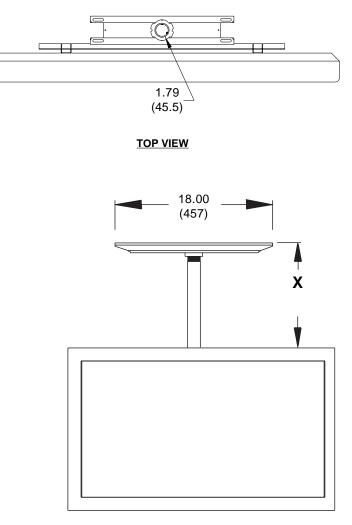
Peerless Industries, Inc. 3215 W. North Ave. Melrose Park, IL 60160 708-865-8870 800-865-2112 Fax 708-865-2941 www.peerlessmounts.com

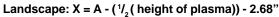
ISSUED: 07-31-06 SHEET NO: 200-9829-1

© 2005 Peerless Industries, Inc. All rights reserved. Peerless is a registered trademark of Peerless Industries, Inc. All other brand and product names are trademarks or registered trademarks of their respective owners.

TECHNICAL DATA SHEET

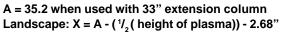
ALL DIMENSION = INCH (MM)

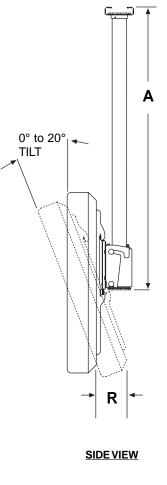


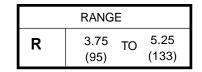




Peerless Industries, Inc. 3215 W. North Ave. Melrose Park, IL 60160 708-865-8870 800-865-2112 Fax 708-865-2941 www.peerlessmounts.com







TECHNICAL DATA SHEET MODEL: PLCM UNL CP ALL DIMENSION = INCH .7 (MM) .7 (18) (18) 18 18 (457) (457) 1.68 1.18 (43) (30) SIDE VIEW SIDE VIEW WITH SHALLOW WITH DEEP BRACKET BRACKET 30.75 (781) 1.25 3.25 (32) (83) 00000 2.63 (67) 0 °¢ ÷ 0 4 17.05 18 7.45 3.26 (433) (457) (189) (83) max. Ο 4 4 (100) 28.7 (729) max.

ADAPTER BRACKET DETAIL

Peerless Industries, Inc. 3215 W. North Ave. Melrose Park, IL 60160 708-865-8870 800-865-2112 Fax 708-865-2941 www.peerlessmounts.com ISSUED: 07-31-06 SHEET NO: 200-9829-1

©2005 Peerless Industries, Inc. All rights reserved. Peerless is a registered trademark of Peerless Industries, Inc. All other brand and product names are trademarks or registered trademarks of their respective owners.