

A GREAT ALTERNATIVE FOR THE HEALTHY WORKFORCE

The Workrite Sierra HXL Crank is engineered to enable manual adjustability requiring minimal amounts of human force, making it a good alternative for the healthy workforce or for areas where frequent adjustments are not required.

The HXL Crank adjusts from 25.5" – 43" and will accommodate the average male or female worker, making it a good solution for companies seeking limited height adjustability. It adjusts at a rate of 5.6 turns per inch even with up to 125 pounds of equipment on the worksurface.

Sierra HXL Crank is available in silver with two foot design options that can be selected to build the best workcenter for each specific application.



Easily raise height 1" for every 5.2 turns.



SIERRA HXL™ CRANK FRAME SET

GREENGUARD GOLD

Sierra HXL Crank Frame Set

Specifications

• Frame options: 2-leg frames

• 24" or 30" depths

• Widths from 36" to 72" depending on shape

• Finish options: silver, black, and white

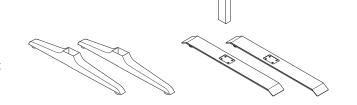
• Height range: 25.5" to 43"

• Payload capacity: 125 pounds

• Travel speed: 1 inch = 5.6 turns

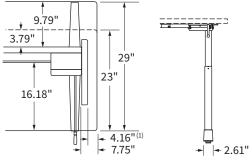


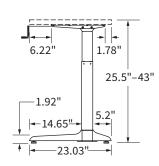
Foot options: 24" or 30" Styled Foot Kit
 24" or 30" Flat Foot Kit

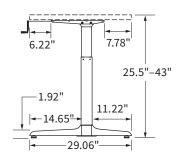


- Laminated Worksurfaces: Any laminate and edge treatment in the Workrite program
- Workrite frame sets can also be used with existing worksurfaces or new worksurfaces from other manufacturers

Dimensions

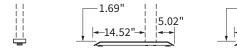






1.69"

Flat Foot



^{*} For Peninsula and P Peninsula worksurfaces, this distance is 14.9"

SIERRA HXL™ CRANK FRAME SET

Sierra HXL Front Crank Base Sets **Foot Size** Model # Color Weight US \$ List CAN \$ List 2-Leg Worksurfaces 36" wide 24" deep SCFHXL36-F24-□ 45 \$974 \$1,249 30" deep SCFHXL36-F30-□ \$985 \$1,263 48 42" wide 24" deep SCFHXL42-F24-□ 45 \$980 \$1,256 SCFHXL42-F30-□ \$990 \$1,269 30" deep 48 48" wide \$1,263 24" deep SCFHXL48-F24-□ 46 \$985 30" deep SCFHXL48-F30-□ 49 \$995 \$1,276 54" wide 24" deep SCFHXL54-F24-□ \$1,269 \$990 \$1,282 30" deep SCFHXL54-F30-□ 49 \$1,000 60" wide 24" deep SCFHXL60-F24-□ \$995 \$1,276 30" deep SCFHXL60-F30-□ 50 \$1,005 \$1,288 66" wide 24" deep SCFHXL66-F24-□ 47 \$1,000 \$1,282 SCFHXL66-F30-□ 30" deep 50 \$1,010 \$1,295 72" wide SCFHXL72-F24-□ \$1,005 \$1,288 24" deep 48 30" deep SCFHXL72-F30-□ 51 \$1,016 \$1,303 Frame Set colors: **S**:Silver, **B**:Black, **W**:White Sierra HXL Top Crank Base Sets 2-Leg Worksurfaces 42" wide

48" wide

54" wide



24" deep	SCTHXL42-F24-□	45	\$980	\$1,256
30" deep	SCTHXL42-F30-□	48	\$990	\$1,269
24" deep	SCTHXL48-F24-□	45	\$985	\$1,263
 30" deep	SCTHXL48-F30-□	49	\$995	\$1,276
24" deep	SCTHXL54-F24-□	46	\$990	\$1,269
30" deep	SCTHXL54-F30-□	49	\$1,000	\$1,282

Frame Set colors: S:Silver, B:Black, W:White

SIERRA HXL™ CRANK FRAME SET

Sierra HXL Accessories & Replacement Parts

Flat Foot Kit

- Reinforced steel construction for added stability
- Sold as a pair for a single workstation

Worksurface Depth	Model#	Weight	US \$ List	CAN \$ List
24"	FFK24-□	15	\$79	\$101
30"	FFK30-□	18	\$90	\$115
Dual Depth	FFK2430-□	17	\$85	\$109

Foot colors: S:Silver, B:Black, W:White

Casters



- Compatible with carpet flooring
- Low profile 2"W × 1.5"H, locking, black casters
- Casters raise work centers by 1"
- Use with all Styled Foot and Flat Foot Kits (not available on Cascade Work centers)
- Four casters required for 2-leg work centers, five casters required for 3-leg work centers

4	95234	2	\$62	\$79
5	95235	2	\$75	\$96

Premium Polyurethane Casters



- Compatible with carpet and hard flooring
- Locking casters with smooth rolling 1"W × 3"H translucent polyurethane wheels
- Casters raise work centers by 3.5"
- Use with all Styled Foot and Flat Foot Kits (not available on Cascade Work centers)
- Four casters for 2-leg work centers, 400 lb. gross load capacity
- Five casters for 3-leg work centers, 500 lb. gross load capacity

4	ACC-CASTER-4PK3IN-CP	2	\$153	\$196
5	ACC-CASTER-5PK3IN-CP	2	\$184	\$236

STANDARD LAMINATE AND EDGEBAND COLOR SELECTIONS

Applies to: Sit-Stand Desk Worksurfaces, Sonoma Table Worksurfaces, Laminated Modesty Panels, Laminated Mobile & Hanging Pedestals

Workrite's standard laminate selections includes many popular colors from Pionite and Wilsonart. Starting with our Tier 1 selection for greatest value, through our premium Tier 2 wood grains and patterns, ending with our Tier 3 embossed and special finishes round out our offering. Our tops feature color coordinated matching 3 mm edgeband. For more accurate color selection we recommend reviewing our laminate sample chain when making selections.

Laminate Price Tier 1



Laminate Price Tier 2



Laminate Price Tier 3



Note: Due to printing limitations, these colors are not guaranteed to be accurately reproduced. For best results order actual Laminate Material Samples by calling (800) 959-9675.

SPECIAL ORDER LAMINATES

Workrite has access to many laminate manufacturers. We can quote special order laminates on request from Wilsonart, Pionite, Nevamar, Formica, and Abet Laminati. If you don't see the brand, give us a call.

Please note for special order laminate colors: based on laminate brand, color requested, and specific color matching edgeband requirements, minimum order requirements and special order upcharges may apply.





^{*}These laminates are not available for mobile or hanging pedestal collection