# **JIBE** monitor arms



9


9

-

\*

-

1





### **Space Saving Overlap Arm Design**

JIBE's unique arm design allows arms to be fully pushed back in while keeping monitors seamlessly positioned side by side



**Detachable VESA Plate** Allows for quick and simple monitor installation and removal

## **Adjustable Spring Gauge**

Use an Allen wrench to fine tune the spring tension of JIBE monitor arm to perfectly counterbalance any monitor weighing between 5–20 lb



**Optional Powered USB Base** Bring power to your JIBE monitor arm base by integrating two USB 3.0 cables

# 180 Degree Pivot Limiter

Locks out the rotation of the arm prevention collisions with walls and panels





#### **Specifications**

Single arm supports one 5–20 lb monitor Dual arm supports two monitors 5–20 lb ea Maximum monitor height: 20.27" Articulation range: 12.60" Forward reach: 22.67" Stowed depth: 3.55" Monitor: Tilt: +/- 40 degrees Pivot: +/- 90 degrees Rotation: +/- 90 degrees Standard VESA (75 & 100 mm) Available in silver, black, & white Includes c-clamp & grommet mount options Optional USB kit GREENGUARD Certified





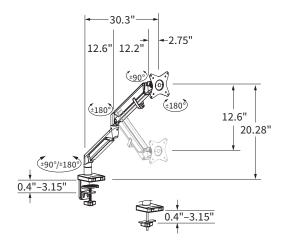
White

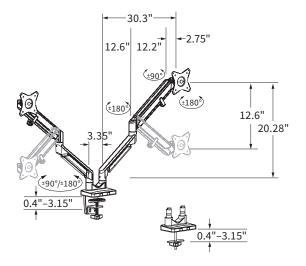
Black

# JIBE Single Articulating Arm JIBE-1SDA-CCG-

# JIBE Dual Articulating Arm JIBE-2SDA-CCG-







JIBE Accessories/Replacement Parts Model #		
JIBE USB KIT	Cable length: 10'	JIBE-USB-B
SERVICE SERVICE	Two USB 3.0 cables per kit	
JIBE SINGLE BASE	Colors: <b>S:</b> Silver, <b>B:</b> Black	JIBE-BASE-SNGL-
	C-clamp & grommet mount hardware included	
JIBE DUAL BASE	Colors: <b>S:</b> Silver, <b>B:</b> Black	JIBE-BASE-DUAL-
	C-clamp & grommet mount hardware included	
JIBE CABLE CLIP	Colors: <b>S:</b> Silver, <b>B:</b> Black, <b>W:</b> White	JIBE-CBLCLIP-
JIBE SINGLE ARTICULATING ARM	Colors: S: Silver, B:Black, W: White	JIBE-1SDA-
(NO BASE)		

www.workriteergo.com