

# E2 CONNEX

MONITOR ARMS



# CONFIGURABLE, EXPANDABLE, ENHANCED.

The E2 Connex monitor arm is designed to enhance interactions between you and your technology. With E2 Connex, you can add or remove monitors without compromising your original configuration.



Choose between static or dynamic arms or add sliders for finetuned monitor adjustment. Easy to install, easy to change up, and easy to accessorize, the E2 Connex monitor arm helps to build a complete, individualized workspace.

### **FEATURES**

- Easy: Quick install with our top down clamp mount.
- Modular: Easily expand set-up to include more (or larger) monitors.
- Adaptable: Add or remove monitors without compromising the original configuration.
- Convenient: Our available Snap-On Charging Cap adds convenient, fast-charging USB ports to your workspace.

### **SPECIFICATIONS**

### Finishes

Flat White 248

Silve 124

Vista Black

Mount: Desk Edge, Grommet

Compatibility: Up to 1.5" desk thickness

# WARRANTY

10 Years



# **E2 CONNEX DYNAMIC**



### **E2 CONNEX DYNAMIC SINGLE**

Screen Size: Any size within weight capacity

### Weight Capacity:

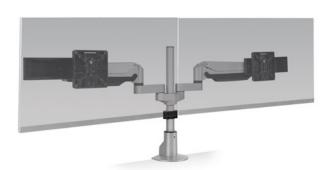
Flat Panel Monitor: 2.2 - 20 lbs. Curved Monitor: Up to 16 lbs. **Part Number:** E2-01-SD-\_\_\_



### **E2 CONNEX DYNAMIC DUAL**

**Screen Size:** Up to 32" (bezel measured left to right) **Weight Capacity:** 2.2 - 20 lbs. per monitor

Part Number: E2-02-D-\_\_\_

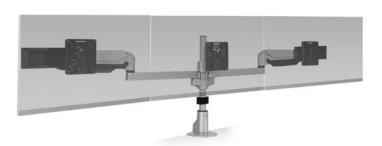


### **E2 CONNEX DYNAMIC DUAL WIDE**

Screen Size: Up to 39" (bezel measured left to right)

Weight Capacity: 2.2 - 20 lbs. per monitor

Part Number: E2-02-SD-\_\_\_



### **E2 CONNEX DYNAMIC TRIPLE**


Screen Size: Up to 28.5" (bezel measured left to right)

Weight Capacity: 2.2 - 20 lbs. per monitor

Part Number: E2-03-SD-\_\_\_



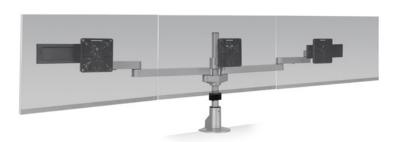
# **E2 CONNEX STATIC**



### **E2 CONNEX STATIC DUAL**

**Screen Size:** Up to 37" (bezel measured left to right) **Weight Capacity:** 2.2 - 20 lbs. per monitor

Part Number: E2-02-SS-\_\_\_




### **E2 CONNEX STATIC TRIPLE**

**Screen Size:** Up to 27.5" (bezel measured left to right)

Weight Capacity: 2.2 - 20 lbs. per monitor

Part Number: E2-03-SSS-\_\_\_



### **E2 CONNEX STATIC ONE OVER ONE**

### Screen Size:

One Flat Panel Monitor: Up to 43" (16:9 aspect ratio)
Two Flat Panel Monitors: Up to 49" (21:9 aspect ratio)
Two Curved Monitors: Up to 49" (21:9 aspect ratio)

## Weight Capacity:

Flat Panel Monitors: Up to 40 lbs. per monitor Curved Monitors: 0 - 26.5 lbs. per monitor

Part Number: E2-11-HD-\_\_\_

