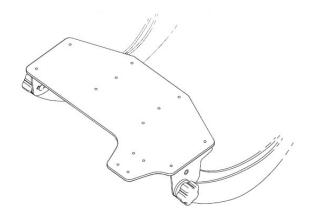
Gemini Arm Slide Kit and Gemini Arm Platform Adapters

Adjustable Keyboards - Arms





Accessories for your Gemini™ Arm

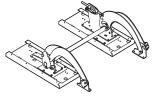
Gemini™ Arm Slide Kit

Slide your dual arm-mounted keyboard platform under your workcenter.

Gemini™ Arm Platform Adaptor

Mount WorkRite keybopard platforms directly to a Gemini™ arm.

Gemini Arm Slide Kit	Width	Model #	Weight
- Allows user to slide Gemini Arm worksurface	22"	2421-22TG	2
under primary worksurface	17"	2421-17TG	2
 Low profile ball bearing track in 2 lengths 		2.22 27.0	_
- 22" version suggested for 30" D worksurfaces			



- For proper fit, install only if there is at least 3" o	f
available width on both sides of the Gemini Arm	

- Shown with Gemini Arm - purchased separately

 - 17" version suggested for 24" D worksurfaces (note, 11½" D keyboard platforms mounted to 2420 or 2440 Arm with 17" track exceed front of primary worksurface by 2" or 4" when fully

Gemini Arm Platform Adapters

recessed, respectively)


_	Adaptor for 20"	, 23"	and	27"	wide	Gemini	Arms
	to use with the	follov	ving	Wor	kRite	keyboa	rd
	platforms:						

20" wide: 180, 180S, 180S170, 182, 183, 185, 186, 187, 188, 2180S, 2180S170, 2181SN, 2181SN170, 2100FT, 317RL, 321RL, 383RL, 385RL, 386RL, 482, 483, 485, 486, 487, 488

23" wide: 182, 183, 185, 186, 187, 188, 317RL, 321RL, 383RL, 385RL, 386RL, 482, 483, 485, 486, 487, 488

27" wide: 182, 183, 185, 186, 187, 188, 383RL, 385RL, 386RL, 482, 483, 485, 486, 487, 488

20"	UB-04933	2
23"	UB-04985	2
27"	UB-04986	2



At WorkRite we believe that every body has a right to work comfortably and safely for maximum productivity. You can trust WorkRite - as 75% of Fortune 100 companies have - to create innovative solutions that flex to the diverse range of user needs, preferences and settings at work today.